

RENAISSANCE



Manufacturing Excellence & Building Relationships Since 1988



About Federal Elevator

We are a reputable elevator manufacturer established in 1988, with a long history in supplying high quality equipment. Our experienced engineering team has refined the designs of several specialty models and our skilled manufacturing group is dedicated to developing quality elevators and parts. Every elevator that we manufacture is control tested before it leaves our plant to ensure superior working order and long-lasting performance.

Renaissance at a Glance

- 2 speed soft start and stop
- Capacity of 1000 lbs. (1500 lbs. available)
- Travels at 40 feet per minute (Can be increased, speak to a representative)
- Requires a small machine room to accommodate pump unit, controller and power disconnects
- Can be completely customizable to suit the surrounding décor
- Numerous safety features included in design.

Our Showroom

Visit us to try before you buy. Our Showroom, located in Mississauga, features functioning elevators and displays of finishing and accessory options. Contact us to make an appointment.









Plastic Laminate Milled with Stainless Steel Trim



LED Underlit with Chandelier







with Brass Halogen Lights









Recessed Maple

Recessed Oak

High Gloss -Shown in white*

Cab Walls

RENAISSANCE

We can design an elevator to complement your

home. Some choices are represented here:









Ceilings



Lights

Other colours available

Cab Gates



Scissor

Automatic Bifold View from inside elevator

These gates open and fold away from cab opening to allow for a clear entrance.



Stainless Steel 3-Speed (Prime coat available)



Stainless Steel 2-Speed (Prime coat available)

Car Operating Panels



Stainless Steel Radius (Standard)

Elongated COP With Telephone Box (Phone not included)

Finish Options

Choose from the following finishes for a custom look. Finish to be applied to the car operating panel, handrail, telephone box (if applicable) and all hall stations.



Antique

Nickel

Antique

Bronze

Satin

Chrome



Brass










Antique Bronze finish shown here.

Digital Position Indicator



Applicable to hall stations

Handrails




Stainless Steel



Cab Lights

Bright

Stainless Steel

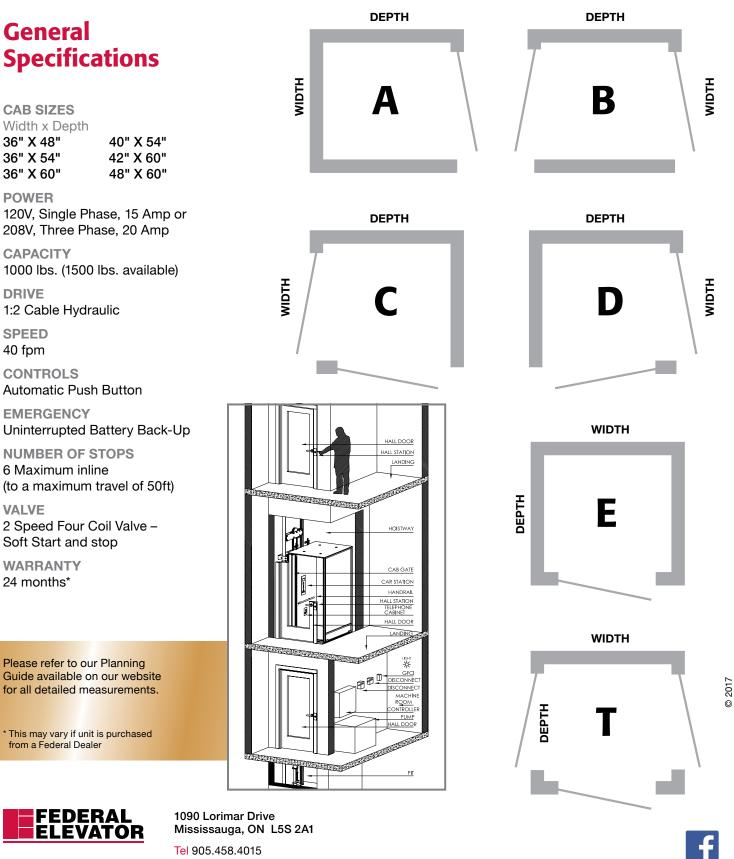


Low Profile LED - these powerful lights emit no heat and have a long life span. Available in chrome, brushed stainless steel, black or white.



RENAISSANCE

Choose from one of the following configurations to suit your project:



Toll 1.888.785.5438 Fax 905.670.0017

Linked in